

QuantaDat / nSens

Measuring Humidity Transmitter with multi-sensor technology



For remote digital sensors in process applications

QuantaDat transmitter

Modular transmitter used as display and signal output unit with 4 sensor channels. The sensors are recognised automatically and the measuring channels can be assigned and set up within the configuration menu. The integral processor allows the display and output of calculated climatic parameters. An RS-485 interface is built-in as standard and BUS modules can be assembled optionally. The QuantaDat transmitter is also available in a version with two additional integrated relay switches.



- Graphical display with LED backlight
- Menu navigation using front keypad with 3 buttons
- Modular configurable (e.g. with BUS modules)
- · Several sensor channels active at once
- 4 scalable and adjustable analogue outputs
- Simulation of fixed measurement values (override)
- Integrated climatic parameter processor
- Password protection for all settings
- Permanent device function control

Art. no. 2601087

Technical data

Transmitter	QuantaDat 4 channel multi-s	sensor system	
Power supply	24V +/- 15% AC or DC (galvanic isolated)		
	Maximum ratings / permissible voltage range:		
	DC: 1939V		
	AC: 1927.6V		
Power consumption	max. approx. 3W		
Display	Graphical display with LED backlight, resolution 128 x 64 Pixel		
Display resolution	Humidity	0.1% RH	-
	Temperature	0.1℃	0.1°F
	Mixing ratio	0.001 g/kg	0.01 gr/lb
	Water vap. partial pressure	0.01 mbar	-
	Dew point temperature	0.1°C td	0.1°F td
	Specific enthalpy	0.1 kJ/kg	0.1 Btu/lbm
	Absolute humidity	0.01 g/m³	0.01 gr/ft ³
Analogue outputs (4 outputs)	4 scalable analogue outputs, current 0/420mA or voltage 0/210V		
(4 outputs)	Load (I): min. 0 Ω / max. 500 Ω		
	Load resistance (U): min. 10 k Ω / max. $\infty \Omega$		
	The analogue outputs are protected against external voltage of $\pm 40V$		
	A device with voltage input which is connected to the analogue output must tolerate		
	minimum 15V input voltage.		
Digital outputs	RS-485 (Modbus-RTU under development)		
	2 relay contacts, switching power <=50V/2A/60W (only versions with relay)		
Housing material	ABS - lid blue RAL 5014, bottom grey RAL 7035		
Protection class	IP65		
Soldering material	lead free (RoHS compliant)		
Working temperature	0 to 50 °C		
Storage temperature	-10 to 60°C (non-condensing		
CE-/EMC	Safety: IEC 61010-2-051		
		005, EN 61000-6-2:2005	
	IEC 61000-6-3:20	006, EN 61000-6-3:2007	

Electrical installation

	Cable specification	Comment
Power supply	Single-cable of 0.50.75 mm2 (22 18 AWG) with PVC isolation or equivalent 2-fold cord cable.	Clamping range of connecting terminal: 0.2 - 2.5 mm2
Signal outputs	Single cable of 0.250.5 mm2 (24 20 AWG) twisted with screen & PVC isolation or equivalent 2/4/6/8 multi-core cable.	Clamping range of connecting terminal: 0.2 - 2.5 mm2
RS-485 interface	1 twisted pair + C(GND) connection recommended, screened	acc. to EIA-485
Relay contacts	Cable dimensions dependent on the switching power needed	only for version with relay

Recommended wiring installation:


Note: cable specifications depend on the installation and have to be defined by the designer or installer.

EMC: if environmental conditions vary from the standards (see page 2) it is recommended to take the following measures:

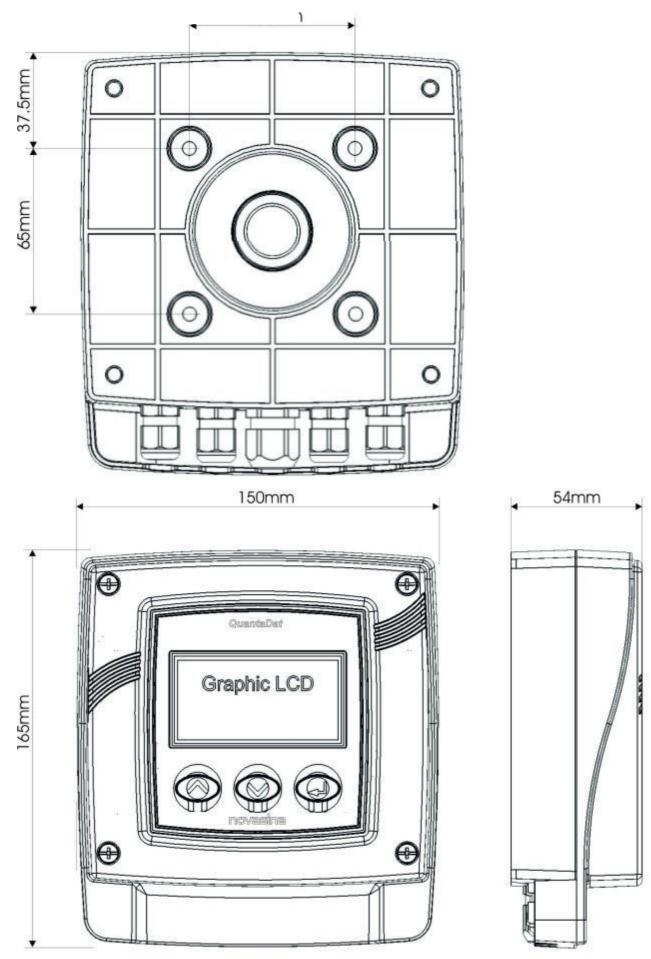
- Wires emitting interference must be separated from measurement and analysis units
- Parallel guidance of measurement- and electrical power-cables should be avoided •
- Measurement cables must be screened to ground earth
- Cables not screened should be in twisted pairs and should be kept as short as possible

Wiring diagram:

AGND



Dimensions



Probes for QuantaDat

Humidity- Temperature probe nSens-HT-ENS

Digital nSens-HT (Humidity/Temperature) probe with resistive-electrolytic humidity sensor and NTC temperature sensor. The calibration points are stored directly on the probe. The verification / calibration is done with the calibration software nSoft-CAL. The plug-in probe can be replaced quickly and easily.

- Intelligent probe with internal calibration point storage
- High measurement accuracy
- · Linear response over full working range

Art. no. 2601087

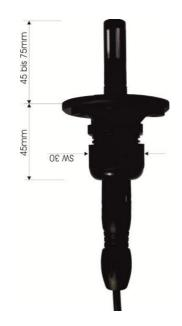
• Factory calibration including certificate

Technical data

Verification/calibration with nSoft-CAL software

Sensor type	nSens-HT-ENS			
	Resistive-electrolytic humidity measurement			
	NTC temperature measurement			
Measurement ranges	Humidity	0 100% RH		
	Temperature	-20 +80℃	-20 +80℃	
Measurement accuracy	Humidity*	15 … 30℃	typically +/- 0.5% RH	
incl. reproducibility		0 50℃	typically +/- 1.0% RH	
and hysteresis		-20 +80℃	typically +/- 2.5% RH	
	Temperature	0 +70℃	typically +/- 0.1K	
		-20 +80℃	typically +/- 0.2K	
Number of calibration points	Humidity	13 points over full r	13 points over full measurement range	
	Temperature	2 points over full m	easurement range	
Housing material	PVDF black	·		
Mechanical sensor protection	Standard filter with "Poroplast" insert			
Working temperature	-20 to +80°C			
Storage temperature	-10 to +60°C (non-condensing)			
	, , , , , , , , , , , , , , , , , , ,			





Cable for nSens-HT / nSens-T



nSens cable 3*0.25mm²

- Robust
- Halogen free
- With fast plug-in plug for nSens

nSens cable 30 meters - Art. no. 2601078 nSens cable 10 meters - Art. no. 2601079 nSens cable 5 meters - Art. no. 2601080

Technical data

	Composition	Characteristics
Temperature range -40℃ to +90℃	Cu-cord blank, fine wiring according DIN VDE 0812 at 0,34	 Ozone-resistant according to EN 50396
Working peak voltage (not for high voltage installations)	mm ² cable composition 7x0,25 mm	 Weather- and UV-resistant according to HD605/A1
>0,14 mm ² = 500 V	PE-isolation mantle, mixing type L/MD according DIN VDE 0819- 103 / DIN EN 50290-2-23	 Halogen free according to EN 50267-2-1, EN 60684-2
Testing voltage >0,14 mm ² = 1200 V	Cord identification according DIN 47100 without colour replication	 Acid- and leach-resistant according to EN 60811-2-1
Isolation resistance min. 2 GOhm x km	Wires with optimal length of twist stranded in layers	 Flame retardant according to VDE 0482-332-1-2, DIN EN 60332-1-2, IEC 60332-1
Min. bending radius ca. 7,5x cable-ø	 Sheath material cross-linked Polyolefin, black 	 Very robust and abrasion- resistant mantle according to
	 nSens plugs soldered 	DIN EN 53516
	Wire termination	 Short-circuit-proof to +200°C with double isolation, short-circuit temperature 200°C/5s
		 Hydrolysis- and ammonia- resistant

CE = the product is compliant to the EC low voltage directives 2006/95/EC.

Dimensions / Plug



Wire termination / Core colours



Mounting kit (nSens probe fixing)


Art. no. 2601083

consisting of wall mounting clip & duct mounting flange:

Wall mounting clip

Dimensions






Technical data

Nominal diameter	15 mm
Diameter clamping range	14.3 16.8 mm
Material	Polyamide P12 - colour black RAL 9011
Working temperature	-20 to +80°C
Storage temperature	-10 to +60°C (non-condensing)

Duct mounting flange

Dimensions





Technical data

Diameter clamping range	9 14 mm
Seal burst strength	up to 3 bar
Wrench size screw connection	30 mm
Material	PP Verton 25% GF black
Working temperature	-20 to +80°C
Storage temperature	-10 to +60°C (non-condensing)

Novatron Scientific Ltd, 46 London Rd, Horsham, West Sussex, RH12 1AY.

t.01403 754416 f. 01403 754480 email novatron@btopenworld.com www.novtaron.co.uk